Name Date

1. Circle groups of two apples.



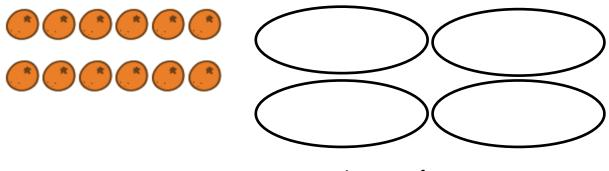
There are _____ groups of two apples.

2. Circle groups of three balls.



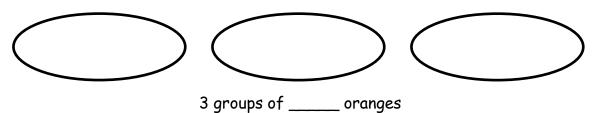
There are _____ groups of three balls.

3. Redraw the 12 oranges into 4 equal groups.



4 groups of _____ oranges

4. Redraw the 12 oranges into 3 equal groups.

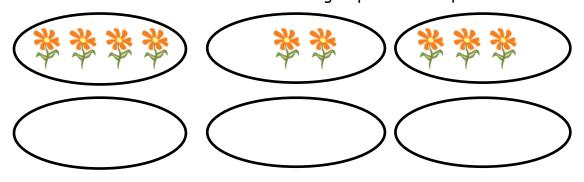


EUREKA MATH

Lesson 1: Use manipulatives to create equal groups.

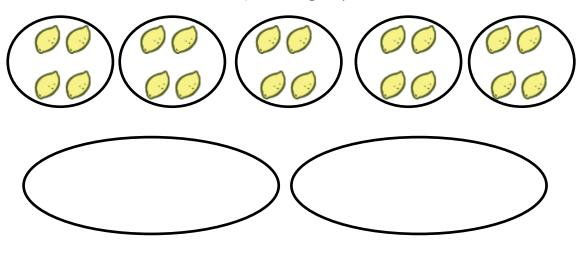
engage^{ny}

5. Redraw the flowers to make each of the 3 groups have an equal number.



3 groups of _____ flowers = ____ flowers.

6. Redraw the lemons to make 2 equal size groups.



2 groups of _____ lemons = ____ lemons.

Lesson 1: Use manipulatives to create equal groups.

Date ____ Name ____

1. Circle groups of 4 hats.







































2. Redraw the smiley faces into 2 equal groups.

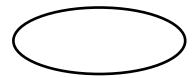














2 groups of _____ = ____.